

ABB MEASUREMENT & ANALYTICS | DATA SHEET

## 100 GP

# Analog pH/ORP sensor



# Measurement made easy

The ¾ in analog pH/ORP sensor for use in general purpose applications

## **Increased efficiency**

- ABB's glass formulation provides fast process response without compromising durability and robustness
- Close-coupled temperature measurement ensures high accuracy even with rapid temperature changes

## Dependable performance

- Enhanced double junction with ion trap delays poisoning effects ensuring the sensor operates longer in your process
- Large PTFE junction promotes fouling resistance and is easy to clean
- Durable Kynar® body provides high chemical- and abrasion-resistance

## **Modular design**

 Common ¾ in sensor design paired with intelligent accessories provides mounting flexibility with safety and convenience in mind

#### Introduction

Making the right sensor selection for your application should be simple and easy. To help you make the right choice, we've divided our new family of pH/ORP sensors into three distinct ranges based on the applications they have been designed for; the 100, 500 and 700 ranges.

The 100 range are entry-level sensors designed for light duty use, while the 500 range offer a robust design for industrial applications. The 700 range are a specialty range for target applications.

Each electrode is clearly named and is also color-coded for ease of identification. This enables you to easily select the best sensor to meet your needs, ensuring optimal plant efficiency, performance and lifetime; every time.

## The 100 GP analog pH/ORP sensor

Part of the next generation of ABB's pH/ORP sensors, the analog 100 GP combines exceptional performance and durability in one efficient, maintenance-free design.

Highly accurate with fast response times, the versatile 100 GP provides complete confidence in a wide range of general process applications that include:

- · drinking water
- · municipal wastewater
- cooling water
- · food & beverage

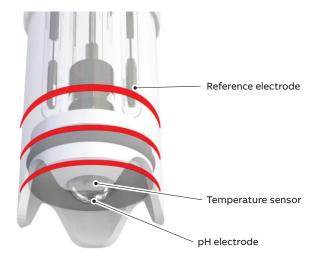
## Performance you can trust

The 100 GP features ABB's enhanced diffusion path double junction design with a polymerized gel electrolyte and chemical inhibitor, both slowing down the ion-diffusion rate and extending the length of the diffusion path. This design ensures that poisoning substances take longer to reach the encapsulated reference while the large, porous, chemically-resistant PTFE junction incorporating Viton™ seals protects against sensor fouling.



## Improved process efficiency

Varying sample temperature is one of the most common causes of pH measurement error due to its impact on sensor output. The 100 GP is equipped with a close-coupled temperature element capable of rapid response to quickly changing process conditions, ensuring a high level of accuracy and confidence in your measurement.



Temperature element location

## Robust glassware

Utilizing ABB's experience in glass manufacturing dating back to the 1950s, the proprietary glass formulations used with the 100 GP offer fast response without sacrificing durability. Selectable in several configurations, the robust glassware is made suitable for wide range of general-purpose applications.

#### Low temperature (LT) glass

For measurement below 15 °C (59 °F), our low temperature blue glass provides ultrafast response in applications such as municipal- and industrial-wastewater treatment. Available in bullet-style.

#### High-performance (S) glass

Our high-performance yellow glass provides fast response and accurate measurement over the entire pH range. With an extremely low sodium error, the glass can maintain its accuracy even at very high pH levels. Available in flat- or bullet-style.

#### **ORP** platinum electrode

Chemically inert, our platinum electrode is design for conventional ORP/Redox measurement with an RTD element providing process temperature information.



High performance (S) glass – flat with flush body



Low temperature (LT) glass with notched body



ORP electrode with notched body

## **Product adaptability**

The 100 GP is available in flush- or notched-body design helping extend sensor operation and maintainability in challenging applications.

#### Flush-body design

The flush-body design, when paired with a flat-shaped glass electrode, helps promote self-cleaning when installed perpendicular to sample flow. In addition, the minimal protrusion prevents unwanted buildup, especially in fibrous applications.

#### Notched-body design

The notched-body design provides additional protection for bullet-style glass electrodes; especially from abrasive applications that can damage the glass electrode rendering it unresponsive.

#### Intelligent acessories

The 100 GP is offered with mounting accessories designed to improve adaptability into your process while providing safe and convenient operation. Available with flow-cell, quick-connect bayonet and dip pole assemblies, the 100 GP utilizes modular accessories that are compatible with all ABB's next generation 3/4 in threaded sensor bodies.

Optional auto-cleaning functionality is available as an added feature, ensuring extended operation with minimal intervention.

#### **Extended storage**

We understand most customers maintain stock of pH/ORP sensors in case of unexpected demand. Ensuring peak performance, even after extended storage, is critical in maintaining product availability and keeping your process running.

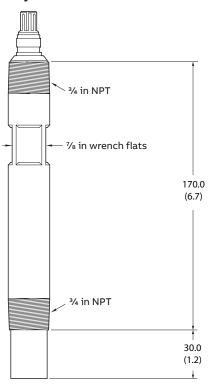
The 100 GP is stored in a specially-formulated solution with added anti-microbial agent keeping the sensor active for up to 2 years when stored as recommended.



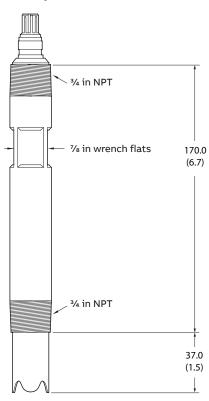
## **Dimensions**

Dimensions in mm (in)

## Flush sensor body



## Notched sensor body



## **Electrical connections**

Wire color	Function
Blue	Glass electrode/ORP
Yellow	Guard
Black	Reference electrode
Red	2-wire compensation
White	2-wire compensation
Grey	3 <sup>rd</sup> wire

## **Specification**

#### **Measurements**

- pH/ORP (platinum)
- Temperature

#### Measurement range

High performance (S) glass

0 to 14 pH

Low temperature (LT) glass

0 to 10 pH

ORP

-2000 to 2000 mV

## Temperature range

High performance (S) glass (bullet)

0 to 60 °C (32 to 140 °F)

(typical glass impedance at 25 °C [77 °F] = 250 M $\Omega$ )

High performance (S) glass (flat)

5 to 60 °C (41 to 140 °F)

(typical glass impedance at 25 °C [77 °F] = 600 M $\Omega$ )

Low temperature (LT) glass

-5 to 50 °C (23 to 122 °F)

(typical glass impedance at 25 °C [77 °F] = 25 M $\Omega$ )

**ORP** platinum electrode

0 to 60 °C (32 to 140 °F)

#### **Temperature sensor**

Pt100 (Class B, IEC 60751)

#### **Maximum pressure**

6 bar (90 psi)

## Recommended minimum sample conductivity

50 μS/cm

#### Recommended sensor storage

Between 15 and 35 °C (59 and 95 °F)

### Isothermal point at 25 °C (77 °F)

pH 7

#### Reference system

Ag/AgCl with KCl gel electrolyte, double junction plus ion trap

#### **Process connections**

3/4 in NPT

#### Wetted materials

Electrode body

PVDF (Kynar)

Reference junction system

Porous PTFE and Viton O-rings

Measure system

pH: Glass

**ORP: Platinum** 

#### Approvals, certification and safety

CE Mark

Covers EMC+LV directives

(including latest version of EN61010)

Regulation 31

Drinking water approval: Complies to DWI Regulation

31(4)(b)

Additional tests: BS6920 parts 2.2 and 2.4 on all

wetted parts

**EMC** 

Meets requirements of IEC61326 for an industrial

environment

## Ordering information

100 GP ¾ in pH/ORP electrode	APS121/ )	(х хх	Х	XX	X
Sensor type					
pH – bullet glass for standard applications: high performance (S) glass	F	2			
pH – flat glass for in-line, fouling applications: high performance (S) glass	F	23			
pH – low temperature (LT) glass	F	24			
ORP (Redox) – platinum	F	R2			
Body style					
<sup>3</sup> / <sub>4</sub> in threaded insertion/immersion – no sensor guard (flush)		K1			
<sup>3</sup> / <sub>4</sub> in threaded insertion/immersion – notched sensor guard		K2			
Connection type			_		
Tagged leads			Α		
BNC on pH/ORP + temperature compensator connector			Ν		
VarioPin cable connector <sup>1</sup>			V		
Integral cable length					
None				00	
1 m (3.3 ft)				01	
3 m (10 ft)				03	
5 m (16 ft)				05	
10 m (33 ft)				10	
Optional order code					
Operating instructions					_
English					М

 $<sup>^{\</sup>mathrm{1}}$  Available only with integral cable length option '00'. Refer to **Accessories** for VP cable part numbers

#### **Accessories**

Part number	Description	
3KXA163000L0002	1 in BSP bayonet polycarbonate T-piece	
3KXA163000L0004	1 in NPT bayonet polycarbonate T-piece	
3KXA163000L0006	1 in BSP screw	
	polycarbonate T-piece	
3KXA163000L0008	1 in NPT screw polycarbonate T-piece	
3KXA163000L0012	½ in NPT polycarbonate flow-cell and ¾ in adapter	
3KXA163000L0011	½ in NPT stainless steel flow-cell and ¾ in adapter	
3KXA163000L0024	Protective shroud for ¾ in body	
3KXA163000L0021 3KXA163000L0022	1¼ in NB dip pole assembly 2.5 m (8.2 ft) 1 m (3.3 ft)	
3KXA163000L0023	Dip pole kit (customer-supplied 1¾ in NB tube)	

Part number	Description	
3KXA163000L0025	Automatic cleaning system (liquid)	
3KXA163000L0026	T-piece cleaning adaptor	
3KXA163000L0120	Calibration kit (includes calibration beaker and holder)	
ATS4000760	Rail mounting kit (tilt only)	
3KXA163000L0051 3KXA163000L0052 3KXA163000L0053 3KXA163000L0054 3KXA163000L0055 3KXA163000L0056	VP cable 1 m (3.3 ft) 3 m (9.9 ft) 5 m (16.4 ft) 10 m (32.8 ft) 15 m (49.2 ft) 30 m (98.4 ft)	

For a complete list of spares and accessories refer to Operating Instruction  $\underline{\text{OI}/100/500\text{-EN}}$ 

## **Notes**







## ${\bf Acknowledgements}$

Kynar is a registered trademark of Arkema Inc.

Viton ia a registered trademark of the Chemours Company





### ABB Limited

## Measurement & Analytics

Oldends Lane, Stonehouse Gloucestershire, GL10 3TA

Tel: +44 (0)1453 826 661 Fax: +44 (0)1453 829 671

Email: enquiries.mp.uk@gb.abb.com

#### ABB Inc.

#### **Measurement & Analytics**

125 E. County Line Road Warminster, PA 18974 USA

Tel: +1 215 674 6000 Fax: +1 215 674 7183

#### abb.com/measurement

We reserve the right to make technical changes or modify the contents of this document without prior notice. With regard to purchase orders, the agreed particulars shall prevail.

ABB does not accept any responsibility whatsoever for potential errors or possible lack of information in this document.

We reserve all rights in this document and in the subject matter and illustrations contained therein. Any reproduction, disclosure to third parties or utilization of its contents – in whole or in parts – is forbidden without prior written consent of ABB.

© 2020 ABB All rights reserved